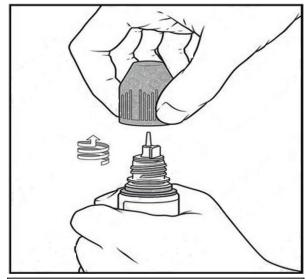



Instructions for the refilling of the bottle with e-liquid

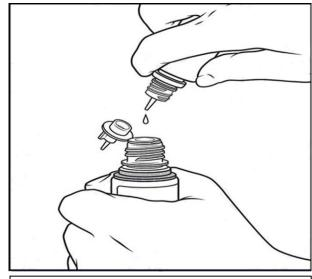


STEP 1UNSCREW THE CAPSULE BY PRESSING DOWN

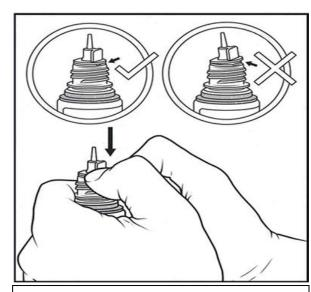


STEP 2

OPEN THE NOZZLE BY PUSHING WITH A FINGER ON THE SUPPORT

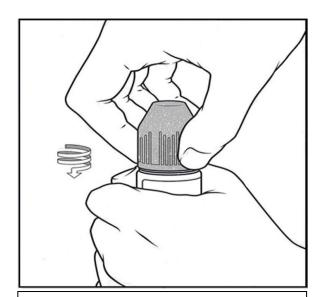


STEP 3
REFILL THE BOTTLE WITH THE E-LIQUID

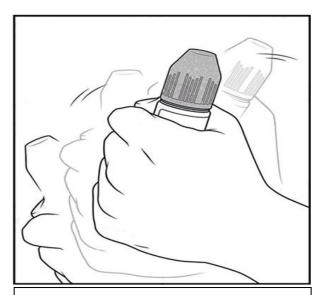


STEP 4

CLOSE THE DISPENSER AGAIN BY PRESSING WITH TWO
FINGERS NEXT TO THE SUPPORT. MAKE SURE THAT IT IS
CLOSED CORRECTLY



STEP 5
SCREW THE CAPSULE BY PRESSING DOWN. MAKE
SURE THAT THE NOZZLE IS POSITIONED CORRECTLY.



STEP 6
SHAKE THE BOTTLE FOR AT LEAST 30 SECONDS BEFORE USING